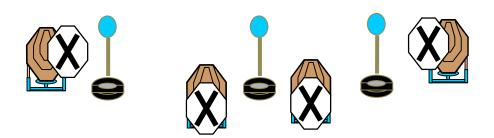
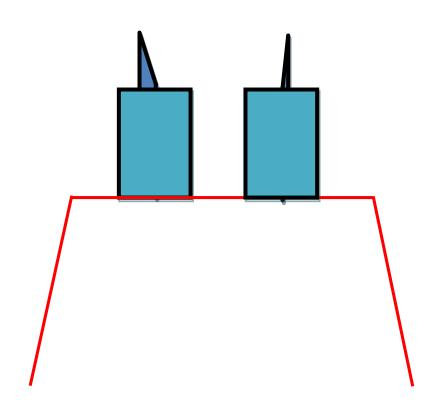


STAGE 1 – SHORT COURSE	ROUNDS TO BE SCORED: 11
TARGETS : 4 IPSC MINI Targets – 3 IPSC Metal Plates	
START POSITION: Standing anywhere inside the	HANDGUN READY CONDITION:
designated area	
PROCEDURE: At the start signal engage targets.	



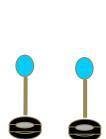


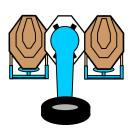


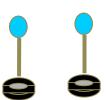
CLUB DEPORTIVO CENTRO MADRID

STAGE 2 – SHORT COURSE	ROUNDS TO BE SCORED: 9	
TARGETS: 2 IPSC Targets – 1 IPSC Popper - 4 IPSC Metal Plates		
START POSITION: Standing anywhere inside the	HANDGUN READY CONDITION:	
designated area		
DDOCEDUDE: At the start signal areas to rest		

PROCEDURE: At the start signal engage targets.



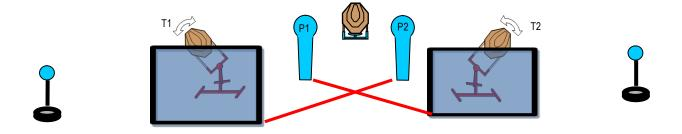


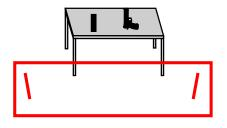






STAGE 3 – SHORT COURSE	ROUNDS TO BE SCORED: 10
TARGETS: 3 IPSC Targets – 2 IPSC Popper - 2 IPSC Metal Plates	
START POSITION: Standing anywhere inside the	HANDGUN READY CONDITION: Flat on the table
designated area.	Chamber and magwell empty - All magazines on the
	table
PROCEDURE: At the start signal engage targets. P1 will activate T2 - P2 will activate T1 - Both targets will	
remain visible at rest.	_

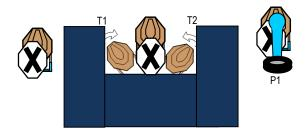






MEMORIAL JORGE BALLESTEROS CLUB DEPORTIVO CENTRO MADRID

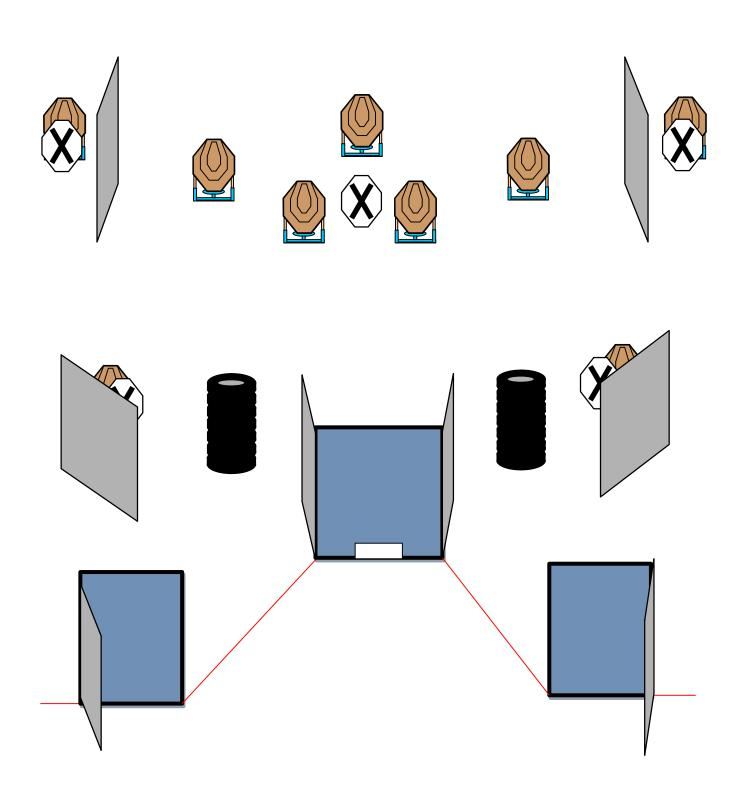
STAGE 4 – SHORT COURSE	ROUNDS TO BE SCORED: 11
TARGETS: 5 IPSC Targets – 1 IPSC Popper	
START POSITION: Heels touching the mark	HANDGUN READY CONDITION:
PROCEDURE: At the start signal engage targets. P1 will activates T1 and T2. Both targets will remain visible at	
rest.	





MEMORIAL JORGE BALLESTEROS CLUB DEPORTIVO CENTRO MADRID

ROUNDS TO BE SCORED: 18
HANDGUN READY CONDITION:





CLUB DEPORTIVO CENTRO MADRID

STAGE 6 - MEDIUM COURSE **ROUNDS TO BE SCORED: 19**

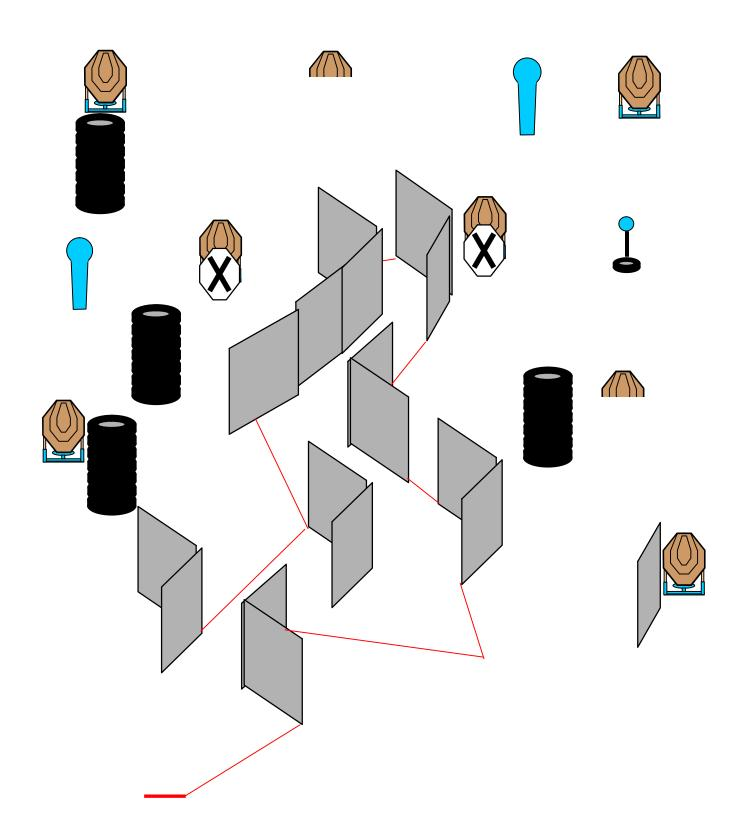
TARGETS: 8 IPSC Targets – 2 IPSC Popper - 1 IPSC Metal Plate

START POSITION: Heels Touching the mark

HANDG

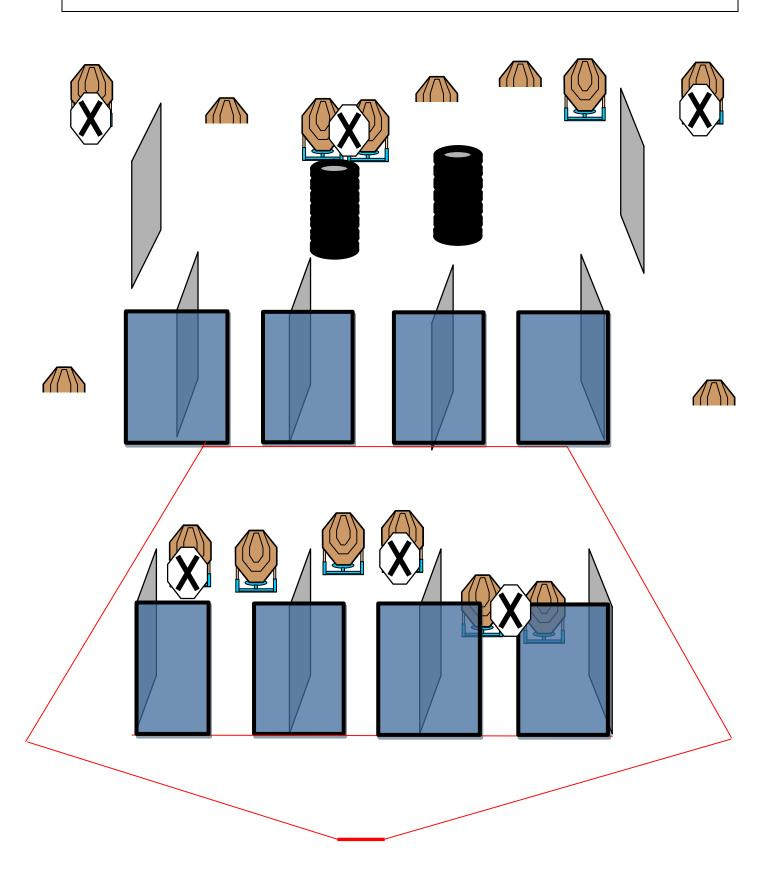
HANDGUN READY CONDITION:

PROCEDURE: At the start signal engage targets.





STAGE 7 – LONG COURSE	ROUNDS TO BE SCORED: 32	
TARGETS: 16 IPSC Targets		
START POSITION: Heels touching the mark	HANDGUN READY CONDITION:	

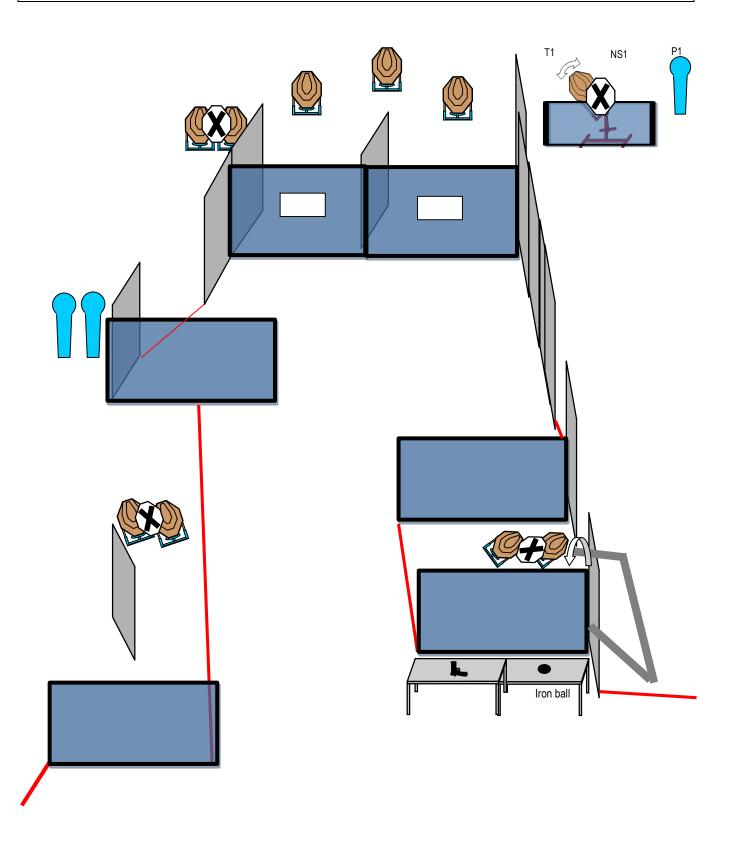




CLUB DEPORTIVO CENTRO MADRID

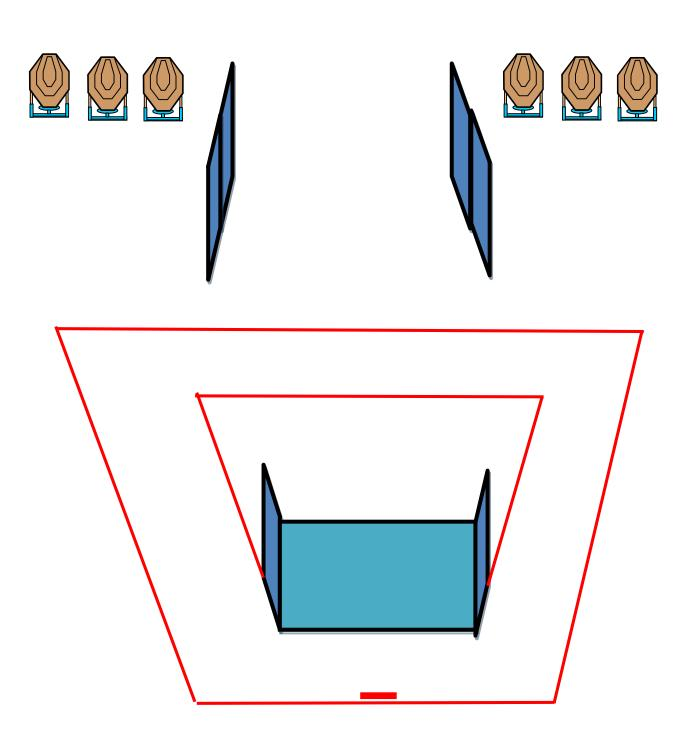
STAGE 8 – MEDIUM COURSE	ROUNDS TO BE SCORED: 23
TARGETS: 10 IPSC MINI Targets – 3 IPSC Popper	
START POSITION: Standing anywhere inside the	HANDGUN READY CONDITION: Loaded flat on the
designated area	table

PROCEDURE: At the start signal engage targets. To activate NS 1, you must introduce the iron ball through the tube. P1 will activate T1- Target will remain visible at rest





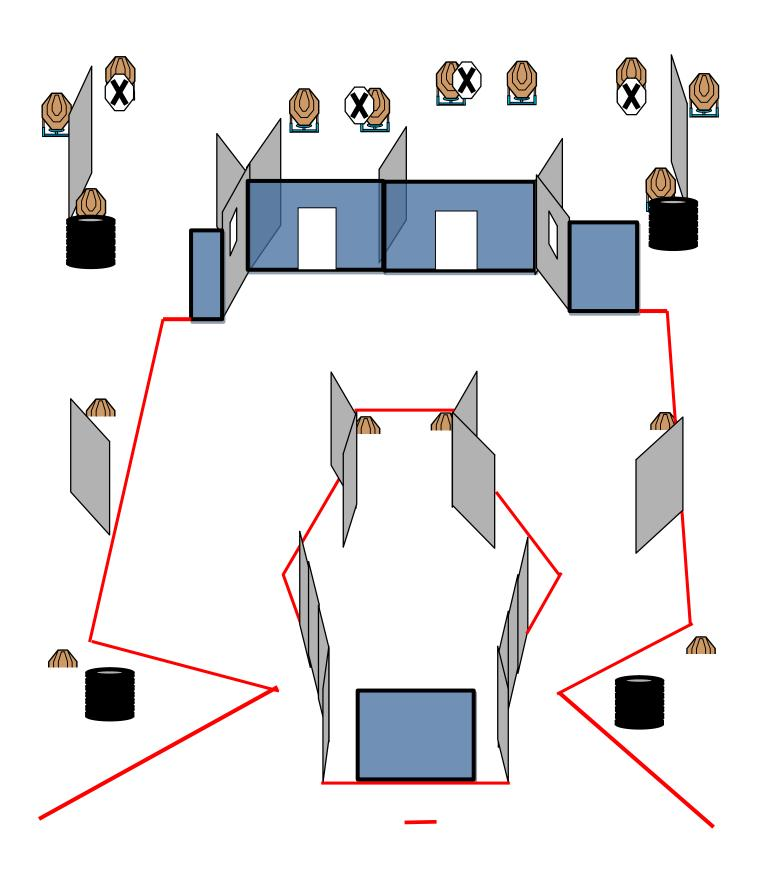
STAGE 9 – SHORT COURSE	ROUNDS TO BE SCORED: 12
TARGETS: 6 IPSC Targets	
START POSITION: Heels touching the mark	HANDGUN READY CONDITION:
PROCEDURE: At the start signal engage targets.	





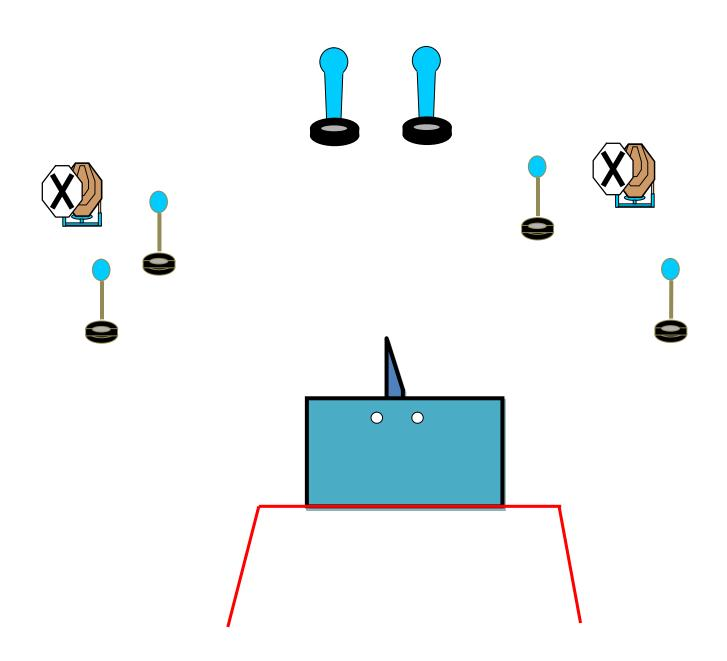
MEMORIAL JORGE BALLESTEROS CLUB DEPORTIVO CENTRO MADRID

STAGE 10 – LONG COURSE	ROUNDS TO BE SCORED: 32
TARGETS: 16 IPSC Targets	
START POSITION: Heels touching the mark	HANDGUN READY CONDITION:
PROCEDURE: At the start signal engage targets.	





STAGE 11 – SHORT COURSE	ROUNDS TO BE SCORED: 10	
TARGETS: 2 IPSC MINI Targets – 2 IPSC Popper - 4 IPSC Metal Plates		
START POSITION: Hands touching the marks	HANDGUN READY CONDITION:	
PROCEDURE: At the start signal engage targets.		





CLUB DEPORTIVO CENTRO MADRID

STAGE 12 – LONG COURSE ROUNDS TO BE SCORED: 25

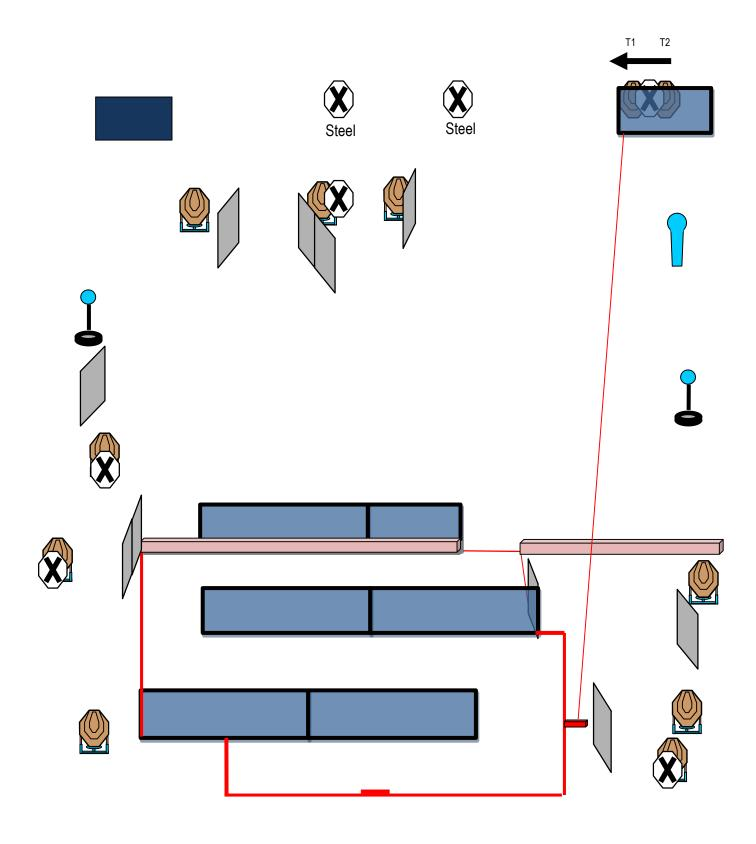
TARGETS: 11 IPSC Targets – 1 IPSC Popper - 2 IPSC Metal Plates

START POSITION: Heels touching the mark HANDGUN READY CONDITION: Chamber empty,

magazine inserted

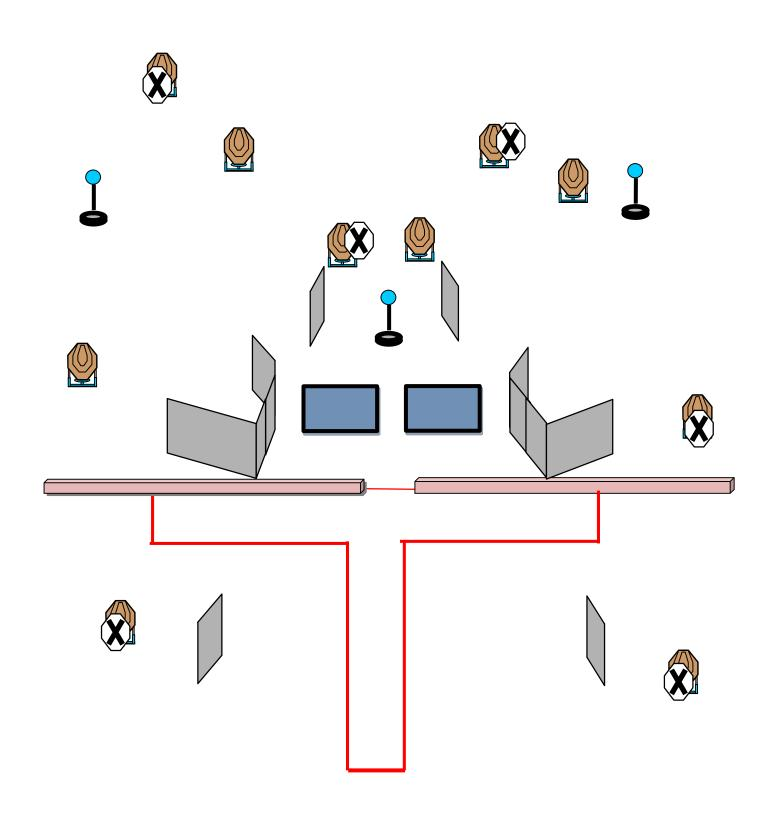
PROCEDURE: At the start signal engage targets. Pull the handle to activate slide targets T1 and T2 - Both

targets will remain visible at rest





STAGE 13 – MEDIUM COURSE	ROUNDS TO BE SCORED: 23
TARGETS: 10 IPSC Targets - 3 IPSC Metal Plates	
START POSITION: Standing anywhere inside the	HANDGUN READY CONDITION:
designated area	
PROCEDURE: At the start signal engage targets.	

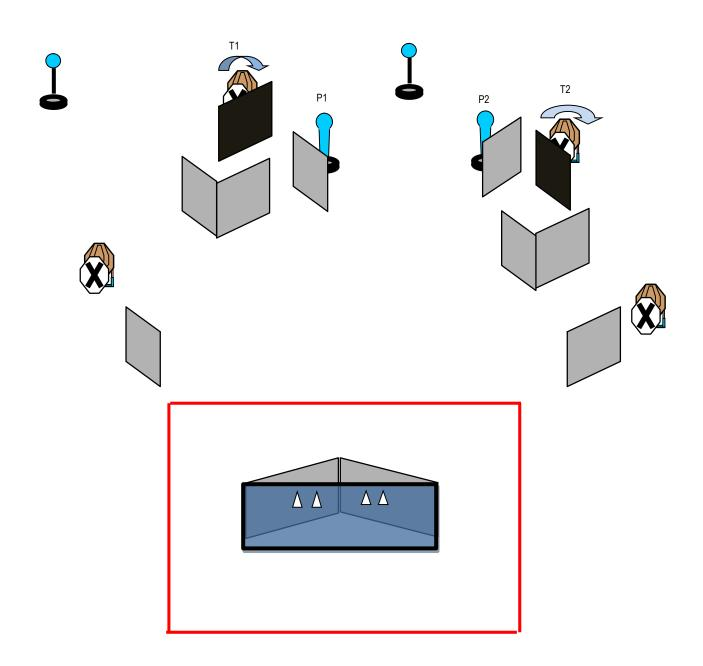




CLUB DEPORTIVO CENTRO MADRID

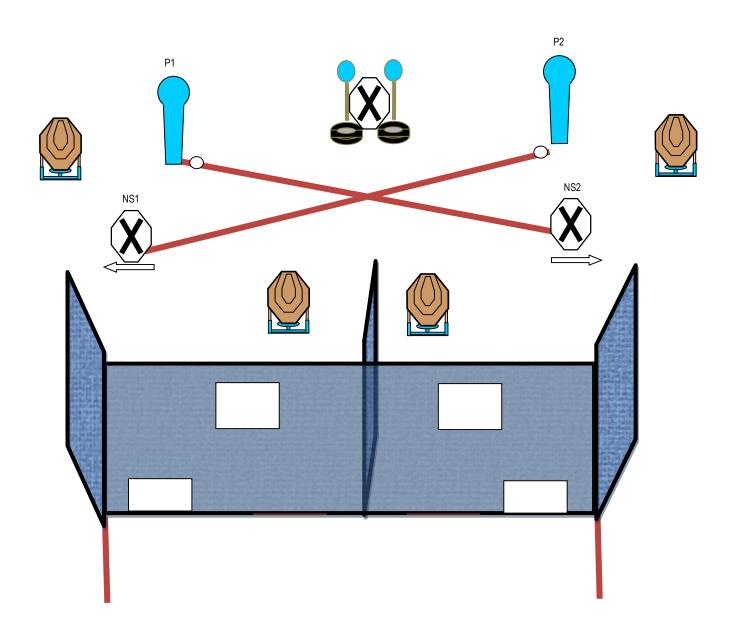
STAGE 14 – SHORT COURSE	ROUNDS TO BE SCORED: 12	
TARGETS: 4 IPSC Targets – 2 IPSC Popper - 2 IPSC Plates		
START POSITION: Hands touching left or right	HANDGUN READY CONDITION: Chamber empty,	
marks	magazine inserted	

PROCEDURE: At the start signal engage target. P1 will activate T1 - P2 will activate T2 - Both targets will remain visible at rest.



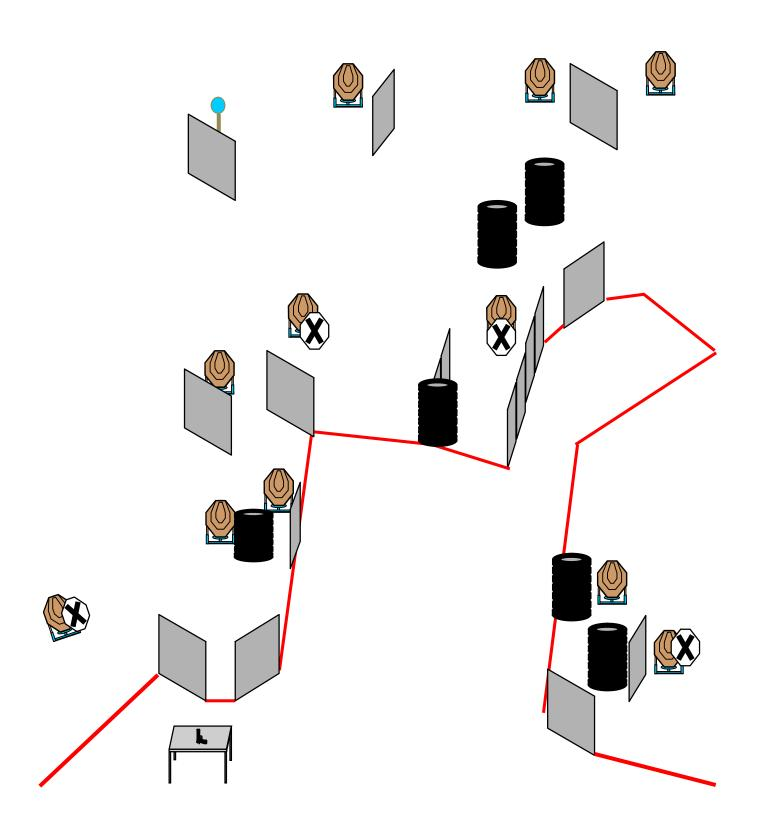


STAGE 15 – SHORT COURSE	ROUNDS TO BE SCORED: 12	
TARGETS: 4 IPSC Targets – 2 IPSC Popper - 2 IPSC Metal Plate		
START POSITION: Heels touching the mark	HANDGUN READY CONDITION:	
PROCEDURE: At the start signal engage targets. P1 will activate NS 2 - P2 will activate NS 1		





STAGE 16 -MEDIUM COURSE	ROUNDS TO BE SCORED: 23
TARGETS:11 IPSC Targets – 1 IPSC Metal Plates	
START POSITION: Standing anywhere inside the	HANDGUN READY CONDITION: Flat on the table.
designated area	Chamber and magwell empty
PROCEDURE: At the start signal engage targets.	

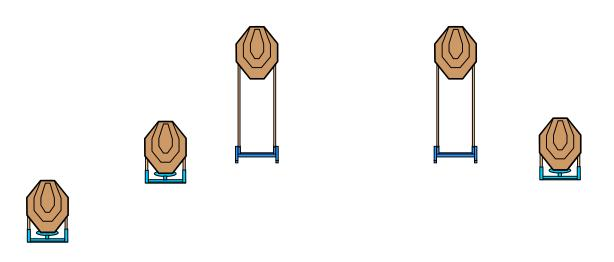




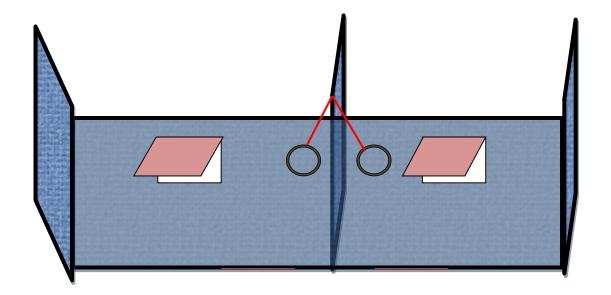
CLUB DEPORTIVO CENTRO MADRID

STAGE 17 – SHORT COURSE	ROUNDS TO BE SCORED: 12	
TARGETS: 6 IPSC Targets		
START POSITION: Heels touching the marks	HANDGUN READY CONDITION:	
PROCEDURE: At the start signal engage targets. To open the windows, you must pull up the rings		

while shooting.

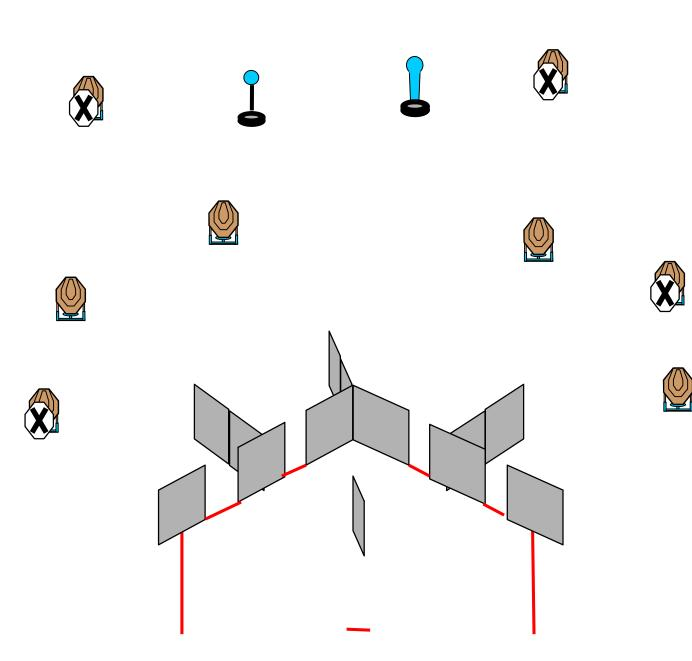






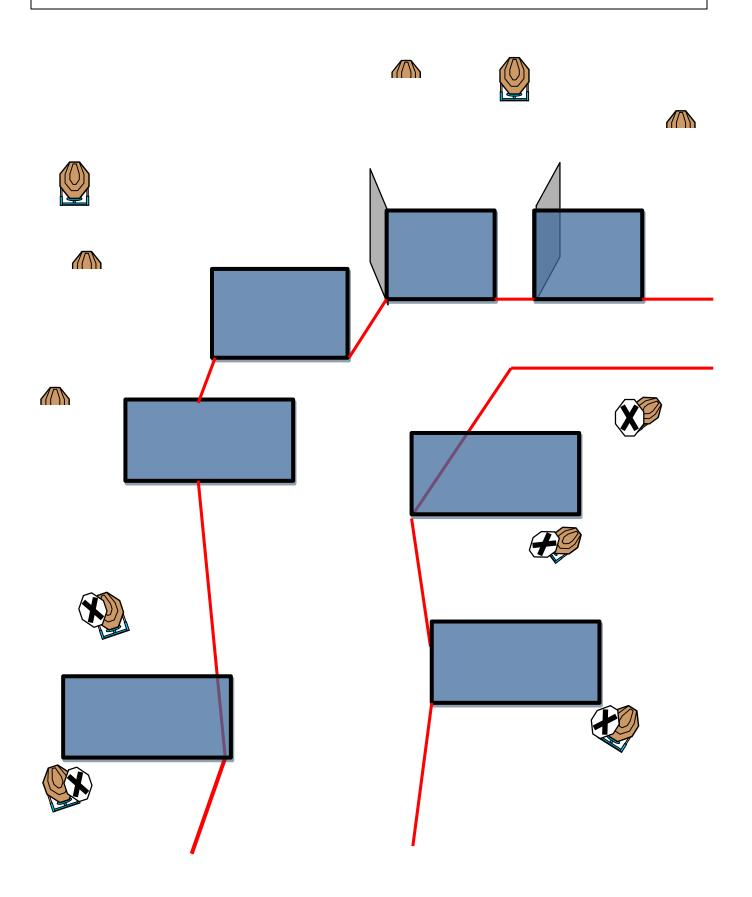


STAGE 18 -MEDIUM COURSE	ROUNDS TO BE SCORED: 18	
TARGETS: 8 IPSC Targets – 1 IPSC Popper - 1 IPSC Metal Plate		
START POSITION: Heels touching the marks	HANDGUN READY CONDITION: Chamber and	
-	magwell empty	
PROCEDURE: At the start signal engage targets.		





STAGE 19 – MEDIUM COURSE	ROUNDS TO BE SCORED: 22
TARGETS: 11 IPSC Targets	
START POSITION: Standing anywhere inside the designated area	HANDGUN READY CONDITION:
PROCEDURE: At the start signal engage targets.	





STAGE 20 – SHORT COURSE	ROUNDS TO BE SCORED: 9	
TARGETS: 3 IPSC Targets - 3 IPSC Metal Plates		
START POSITION: Standing anywhere inside the	HANDGUN READY CONDITION:	
designated area		
PROCEDURE: At the start signal engage targets. Pull the rope to activate T1.		
T1 will remain visible at rest		





